# CSE 384 Introduction to C/C++ Spring 2020

### C Language (Background)

- C Programming Language
  - Originally developed in 1972 by Dennis Ritchie
    - AT&T Bell Labs as a systems programming language
      - Unix (and Linux) operating system written in C.
  - high-level (imperative/procedure) language, designed to give the programmer a lot of control while still emphasizing portability
    - Before C, operating systems were often written in assembly languages tied specific machine architectures, greatly limiting portability.
  - 1973: Ritchie and Ken Thompson rewrote Unix in C
    - Unix and C Language became extremely successful.
      - There are used everywhere today in 2020!

# C Language: Background (cont.)

- 1978: Brian Kernighan and Dennis Ritchie published "The C Programming Language" (2<sup>nd</sup> edition 1988)
- American National Standards Institute (ANSI) C89 standard: ANSI C
- 1990: the International Organization for Standardization (ISO) adopted ANSI C (with a few minor modifications): C90
- 1999: the ANSI released C99.
  - adopted many features which had already made their way into compilers as extensions (or had been implemented in C++)
- 2011: C11
- 2018: C18 (latest C standard)

Source: <a href="https://www.learncpp.com/cpp-tutorial/introduction-to-cplusplus/">https://www.learncpp.com/cpp-tutorial/introduction-to-cplusplus/</a>

## C++ Programming Language (background)

- 1979: C++ (C plus plus)
  - developed by Bjarne Stroustrup, AT&T Bell Labs as an extension to C
  - 1998: standardized by ISO committee, with major updates C++11, C++14, C++17
    - C++20 in works
- Modern C++ is a very powerful and expressive (federation) of language: a multi-paradigm programming language
  - Imperative/procedural (its C Language roots )
  - Objected-oriented classes (encapsulation and information hiding, inheritance, aggregation, composition, dynamic type binding and polymorphism)
  - Generic templates (specialization, custom processing policies), functional template metaprogramming
  - Standard Template Library (STL) Data structure containers, algorithms, functions, and iterators

#### C++ Programming Language (background)

- Although C and C++ have evolved independently, there remains a high degree of compatibility.
  - C is *essentially* a subset of the C++
- In this class we intend to use both C and C++.
- The intent is to use aspects of C++ to facilitate the use of C libraries and functions needed for system programming on Linux.
  - The challenge with using C++ is that is a complex language. As mentioned earlier, although it is very expressive, but you have to know concepts about the object model to use it effectively, which could be an entire course unto itself (see Dr. Fawcett's previous SU graduate course on Object-oriented Design using C++:

https://ecs.syr.edu/faculty/fawcett/handouts/webpages/cse687.htm)

- And his recent github site: Modern C++ story here: <u>https://jimfawcett.github.io/CppStory\_Prologue.html</u>
- The intent is to help you gain a foundational working model, and the proficiency to perform system programming tasks in C and C++.

Nice reference <a href="https://www.learncpp.com/cpp-tutorial/introduction-to-cplusplus/">https://www.learncpp.com/cpp-tutorial/introduction-to-cplusplus/</a>

#### C/C++ Programming: First things first...

- C and C++ are compiled languages (unlike interpreted languages such as Python, JavaScript, and BASH scripting etc.)
  - Compiled means that source code is (translated/compiled) into native machine code which can be executed directly on the hardware.
  - Scripting languages are NOT compiled, but rather depend on require an interpreter (another program) to run the instructions.

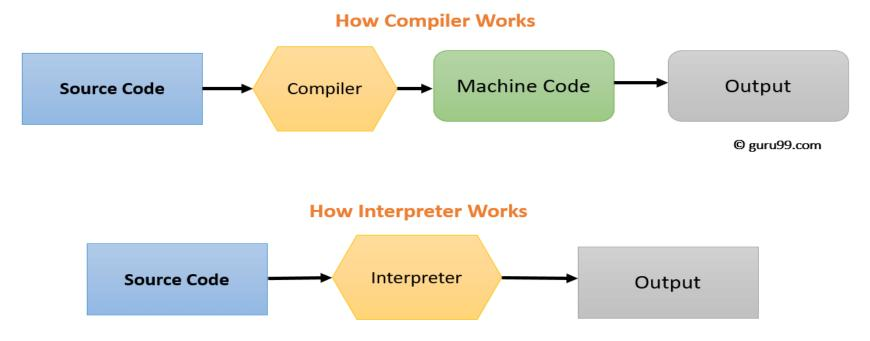


Image Source: <a href="https://www.guru99.com/difference-compiler-vs-interpreter.html">https://www.guru99.com/difference-compiler-vs-interpreter.html</a>

```
File Edit View Search Terminal Help
```

```
#include - preprocessor directive.
 tells the preprocessor to include library headers
 for access to library data and functions
* /
/*
  #include the standard I/O library:
   access to functions: printf etc.
*/
            #include<stdio.h>
/* execution of C/C++ programs begins in the main() method */
int_main()
{
  printf("Hello CSE384\n");
                                                          First C program
  return 0;
                                                            hello.c
                                                              11,51
  INSERT
  Edit View Search Terminal Help
```

mwcorley@mwcorley-VirtualBox:~/Desktop/c\_examples/hello\$ gcc hello.c mwcorley@mwcorley-VirtualBox:~/Desktop/c\_examples/hello\$ ./a.out Hello CSE384 mwcorley@mwcorley-VirtualBox:~/Desktop/c\_examples/hello\$ g++ hello.c mwcorley@mwcorley-VirtualBox:~/Desktop/c\_examples/hello\$ ./a.out Hello CSE384

File Edit View Search Terminal Help

```
#include<iostream> /* notice no .h in the standard c++ headers */
using namespace std;
```

```
/* execution of C/C++ programs begins in the main() method */
int main()
```

```
std::cout << "Hello CSE384" << std::endl;
return 0;</pre>
```

First C++ program hello.cpp

mwcorley@mwcorley-VirtualBox: ~/Desktop/c\_examples/hello

ile Edit View Search Terminal Help

```
wcorley@mwcorley-VirtualBox:~/Desktop/c_examples/hello$ g++ hello.cpp
wcorley@mwcorley-VirtualBox:~/Desktop/c_examples/hello$ ./a.out
Hello CSE384
wcorley@mwcorley-VirtualBox:~/Desktop/c_examples/hello$ gcc hello.cpp
'tmp/ccwd6o1s.o: In function `main':
hello.cpp:(.text+0xe): undefined reference to `std::cout'
```

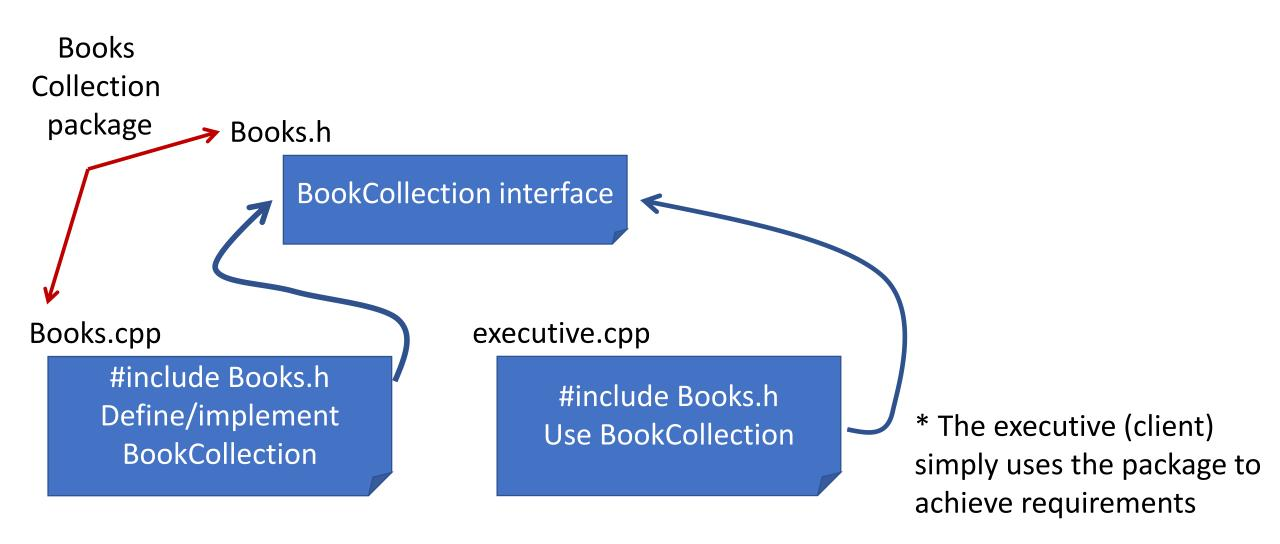
#### #include ...

- A processor directive for including library (headers) in your program
  - think of import in python: same (conceptual) idea
  - Basically the same process in C and C++
    - In C, all headers end in .h (header):
      - e.g. #include <stdio.h>, #include "stack.h"
    - In C++ only "user include" headers end in .h:
      - #include <iostream>, #include "stack.h"
        - Notice: standard C++ headers omit the ".h" in the include directive
  - Standard includes: <iostream>, <stdio.h>, etc.
    - Compiler (preprocessor) searches standard include paths: /usr/include etc.
  - User includes
    - search the user specified header path: include "./myheaders/string.h"

#### Separate compilation

- Library interface:
  - "declarations" of types of functions go into a header file (.h file)
  - This provides interface to the library
  - "definitions" (implementation) of functions and types go into separate .c/.cpp file.
  - This is a essentially the definition of a package (sometimes in older speak its called a module)
  - Packages give us a necessary strategy for organizing and managing system structure.
    - This a basic construct for partitioning the system and achieving reuse
    - Is it imperative to use good package structure in your design for your system to be successful. We will see examples of this throughout the semester. See the *Package* example included in the *lecture8 c\_examples*

#### BooksCollection Package (structure example)



```
.h books.h ×
#ifndef MYBOOKS H
#define MYBOOKS H
#include <stdbool.h>
#include <stdio.h>
/* preprocessor directive: replace MAX STRING with 50 */
/* #define MAX STRING = 50 */
//const int MAX STRING = 256; -- doesn't work in C
enum {MAX STRING=50};
enum {MAX B00KS=1000};
/* No boolean in C. #include<stdbool.h> or define like this */
// typedef enum boolean {false,true} bool;
typedef struct book
   int BookId;
   char author[MAX STRING];
   char title[MAX STRING];
   int copyright;
   int rating;
   bool available:
} Book;
typedef struct bookCollection
   Book books[MAX BOOKS];
   int len;
   int startID;
} BookCollection;
extern int InitCollection(BookCollection** collection, int num collections);
extern void FreeCollection(BookCollection** collection);
extern int AddToCollection(BookCollection* collection, const Book* book);
extern void ListCollection(const BookCollection* collection);
extern int CollectionLength(const BookCollection* collection);
extern int ReadCollectionItems(FILE* stream, BookCollection* collection);
```

#### Books.h Header file (interface) *declares* Books data and functions

#### #endif

```
C book.c ×
#include "books.h"
#include "bookutils.h"
#include <stdlib.h>
#include <ctype.h>
int InitCollection(BookCollection** collection, int num collections)
{
   *collection = (BookCollection*) malloc (num collections * sizeof(BookCollection));
   if(*collection != NULL)
   {
      for(int i = 0; i < num collections; ++i)</pre>
        collection[i]->len = 0;
        collection[i]->startID = 1000;
      }
      return 1;
   return 0;
void FreeCollection(BookCollection** collection)
{
     free(*collection);
}
int ReadCollectionItems(FILE* stream, BookCollection* collection)
{
   Book temp;
   char temp str[MAX STRING];
   if(stream == stdin) printf("Enter Author Full Name: ");
   mygetline(stream, temp.author, '\n', MAX STRING);
   if(stream == stdin) printf("Enter Book Title
                                                     : ");
   mygetline(stream, temp.title, '\n', MAX STRING);
   if(stream == stdin) printf("Enter Copyright (year): ");
   mygetline(stream, temp str, '\n', MAX STRING);
   temp.copyright = atoi(temp str);
   if(stream == stdin) printf("Enter Rating (1-10)
                                                     : ");
   mygetline(stream, temp str, '\n', MAX STRING);
   temp.rating = atoi(temp str):
```

#### Books.c *defines* (implements) *Books data and functions*

```
c executive.c ×
```

```
#include<stdio.h>
#include<ctype.h>
```

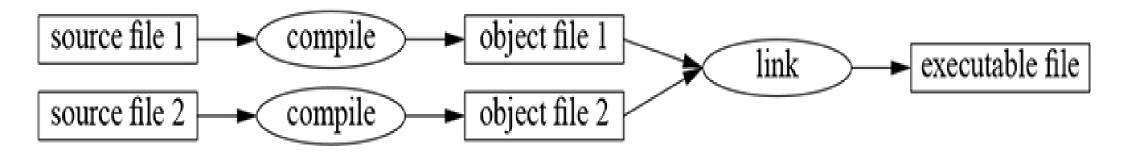
```
#include "books.h"
#include "bookutils.h"
char DisplayMenu()
   char input[MAX STRING];
   printf("\n\nA - Add a Book\n");
   printf("L - List Books\n");
   printf("R - Read from file\n");
   printf("Q - Quit\n");
   printf("Enter Choice: -> ");
  mygetline(stdin, input, '\n', MAX STRING);
   return tolower(input[0]);
void ReadFile(const char* filename, BookCollection* collection)
{
 FILE* f = fopen(filename, "r");
  if(f)
  {
    printf("\n Reading Books records from: %s\n",filename);
    while(!feof(f))
    {
       ReadCollectionItems(f, collection);
    }
    fclose(f);
    printf("complete\n");
  }
  else
    printf("\n Can't open file: %s\n", "data.txt");
void ProcessMenu(BookCollection* collection)
   char ch = DisplayMenu();
  while(ch != 'q')
     switch(ch)
```

Executive.c (the client application) *uses* the services of the Books package (implements) *Books data and functions* 

### C/C++ Compilation and compute/memory models

\$ gcc -o myshell shellexecutive.c process.c commandProcessor.c utils.c -lm

\$ g++ -o myshell shellexecutive.cpp process.cpp commandProcessor.cpp utils.c -lm



- <u>C and C++ Language Comparison</u>
  - Dr. Fawcett's notes from CSE 687: Object-oriented Design (Spring 2019)
- <u>Compilation, computation, and memory models</u>
  - Dr. Fawcett's notes from CSE 687: Object-oriented Design (Spring 2019)
- Program Memory Layout

#### Examples

- lecture 8 (tarball): lecture8\_examples.tar.gz
  - C Examples: see folder: c\_examples
  - C++ Examples: see folder: cpp\_examples

- Note: fort the C++ examples you will get a C++ compiler.
  - For Mint (Unbunu), open terminal (bash shell) and type the command -> sudo apt-get install g++