Sockets

CSE 384 Spring 2020 Based on Dr. Fawcett's Socket Presentation

https://ecs.syr.edu/faculty/fawcett/handouts/CSE687/pr esentations/Win32Sockets.pdf

What are Sockets?

- Sockets provide a common interface to the various protocols supported by networks.
- They allow you to establish connections between machines to send and receive data.
- Sockets support the simultaneous connection of multiple clients to a single server machine.
- Background Resources On TCP/IP
 - https://www.guru99.com/tcp-ip-model.html
 - <u>https://www.guru99.com/tcp-3-way-handshake.html</u>
 - <u>https://www.guru99.com/tcp-vs-udp-understanding-the-difference.html</u>
 - <u>https://www.tutorialspoint.com/unix_sockets/what_is_socket.htm</u>

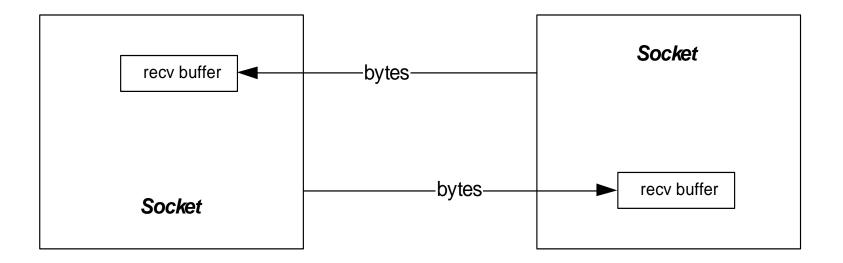
They're Everywhere

- Virtually every network and internet communication method uses sockets, often in a way that is invisible to an application designer.
 - Browser/server
 - ftp
 - SOAP
 - REST
 - Network applications

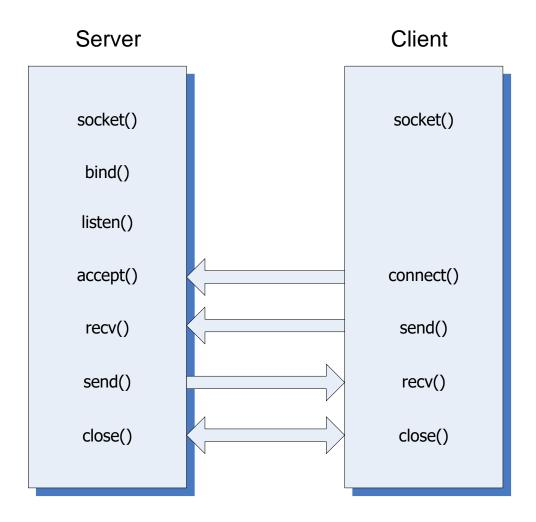
TCP/IP based Sockets

- Connection-oriented means that two communicating machines must first connect.
- All data sent will be received in the same order as sent.
 - Note that IP packets may arrive in a different order than that sent.
 - This occurs because all packets in a communication do not necessarily travel the same route between sender and receiver.
- Streams mean that, as far as sockets are concerned, the only recognized structure is bytes of data.

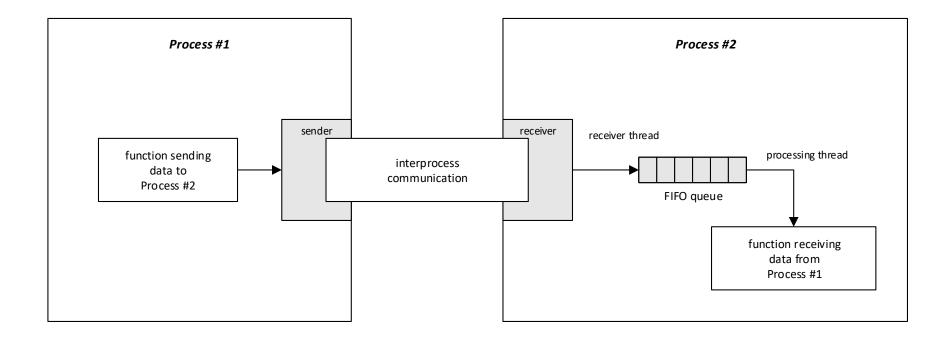
Socket Logical Structure



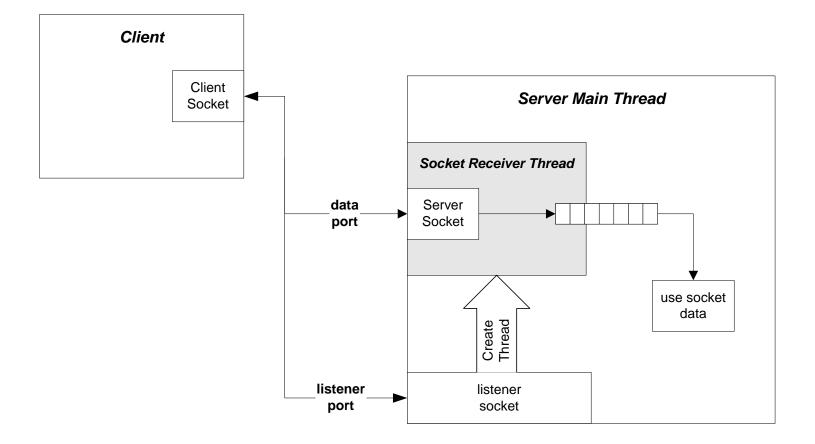
Client / Server Processing



Non-Blocking Communication



Client/Server Configuration



A Word of Caution

- With stream oriented sockets, send does not guarantee transfer of all bytes requested in a single call.
- That's why send returns an int, the number of bytes actually send.
- It's up to you to ensure that all the bytes are actually sent

Message Length

- Another vexing issue is that the receiver may not know how long a sent message is.
 - so the receiver doesn't know how many bytes to pull from the stream to compose a message.
 - Often, the communication design will arrange to use message delimiters, fixed length messages, or message headers that carry the message length as a parameter.
 - Sometimes referred to as a "wire protocol"

Talk Protocol

- The hardest part of a client/server socket communication design is to control the active participant
 - If single-threaded client and server both talk at the same time, their socket buffers will fill up and they both will block, e.g., deadlock.
 - If they both listen at the same time, again there is deadlock.
 - Often the best approach is to use separate send and receive threads

What we didn't talk about

- udp protocol
- socket select(...) function
- non-blocking sockets

Creating Sockets

- Socket connections are based on:
 - Domains network connection or IPC pipe
 - AF_INET for IPv4 protocol
 - AF_INET6 for IPv6 protocol
 - Type stream, datagram, raw IP packets, ...
 - SOCK_STREAM → TCP packets
 - SOCK_DGRAM → UDP packets
 - Protocol TCP, UDP, ...
 - 0 → default, e.g., TCP for SOCK_STREAM
 - Example:

int sockfd = socket(AF_INET,SOCK_STREAM,0);

Connecting Sockets

Socket addresses

```
struct sockaddr in {
    sin_family
    sin port
} addr;
```

```
// AF INET
sin_address.s_addr // inet_addr("127.0.0.1");
                    // htons(8000);
```

• Bind server listener to port:

```
int err = bind(sock, (sockaddr in*)&addr,sizeof(addr));
```

Connect client to server:

```
int connect(sock, (sockaddr in*)&addr,sizeof(addr))
```

TCP/IP socket

af = AF_INET type = SOCK_STREAM protocol = IPPROTO_IP

int socket(int af, int type, int protocol)

• Creates a socket object and returns handle to socket.

Bind socket

```
struct sockaddr_in local;
... define fields of local ...
name = (sockaddr*)&local
namelen = sizeof(local)
```

```
int bind(
    int s,
    const struct sockaddr *name,
    int namelen
)
```

• Bind listener socket to network card and port

Listen for incoming requests

int listen(int s, int backlog)

- backlog is the number of incoming connections queued (pending) for acceptance
- Puts socket in listening mode, waiting for requests for service from remote clients.

Accept Incoming Connection

```
SOCKET accept(
   SOCKET s,
   struct sockaddr *addr,
   int *addrLen
)
```

- Blocking call, accepts a pending request for service and returns a socket bound to a new port for communication with new client.
- Usually server will spawn a new thread to manage the socket returned by accept, often using a thread pool.

recv

```
int recv(
    int s,
    char *buff,
    int len,
    int flags
)
```

- Receive data in buff up to len bytes.
- Returns actual number of bytes read.
- flags variable should normally be zero.

send

```
int send(
    int s,
    char *buff,
    int len,
    int flags
)
```

- Send data in buff up to len bytes.
- Returns actual number of bytes sent.
- flags variable should normally be zero.

shutdown

int shutdown(int s, int how)

• how = SD_SEND or SD_RECEIVE or SD_BOTH

• Disables new sends, receives, or both, respectively. Sends a FIN to server causing thread for this client to terminate (server will continue to listen for new clients).

Close socket

int close(s)

• Closes socket handle s. Called on the client signals server that connection

TCP Addresses – IP4

```
struct sockaddr_in {
    short s:
    unsigned short s:
    struct in_addr s:
    char s:
}
```

sin_family;
sin_port;
sin_addr;
sin_zero[8];

TCP/IP Address fields - IP4

- sin_family AF_INET
- sin_port at or above 1024
- sin_addr inet_addr("127.0.0.1");
- sin_zero padding
 - Setting sin_addr.s_addr = INADDR_ANY allows a server application to listen for client activity on every network interface on a host computer.

connect

```
int connect(
    int s,
    struct sockaddr *name,
    int namelen
)
```

• Connects client socket to a specific machine and port.

Special Functions

- htons converts short from host to network byte order
- htonl converts long from host to network byte order
- ntohs converts short from network to host byte order
- ntohl converts long from network to host byte order

The End